DDL: Monitor for differential pressure

How energy efficiency is improved

Precise monitoring of the air flow in an air duct (e.g. filter monitoring)

Features

- \bullet Gold-plated contacts for 24 V~/= and 250 V~
- Easy to fit
- Integrated cord grip
- High level of setting accuracy
- Long-term stability of switching points
- Measuring element: Silicone diaphragm (does not emit gases)
- Upper switching point can be adjusted
- Setpoint can be seen from the outside
- Scope of delivery: Monitor with fixing bracket, connectors and 2 m of PVC tubing

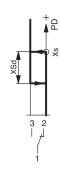


DDL1 * * F001

Technical data

Power supply						
	Max. load	5(0.8) A, 250 V~				
	Min. load	10 mA, 24 V~/=				
Ambient conditions						
	Max. admissible operating pressure	50 mbar				
	Admissible ambient temperature	-3085 °C				
	Admissible media temperature	-3085 °C				
Construction						
	Weight	0.1 kg				
	Housing material	Polycarbonate				
	Cable inlet	PG 11				
	Pressure connections	Ø 6.2 mm				
Standards and directives						

PD	<u>_F</u>
\top	4



	Type of protection	IP54 (EN 60529)			
CE conformity as per	Low-voltage directive 2014/35/EU	EN 60730-2-6			
Overview of types					

Overview of types						
Туре	Switching range kPa	Switching range mbar	Switching difference mbar			
DDL103F001	0.020.3	0.23	Approx. 0.2			
DDL105F001	0.050.5	0.55	Approx. 0.3			
DDL110F001	0.11	110	Approx. 0.5			
DDL120F001	0.52	520	Approx. 1			
DDL150F001	15	1050	Approx. 2.5			

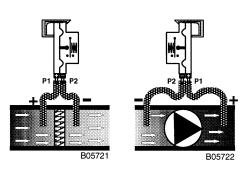
Function

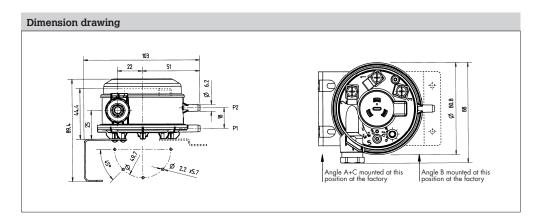
If the differential pressure rises above the upper switching point (adjustable setpoint Xs), the contact switches from 1-2 to 1-3. If the pressure drops below the upper switching point by the fixed switching differential Xsd, the contact switches from 1-3 and 1-2.

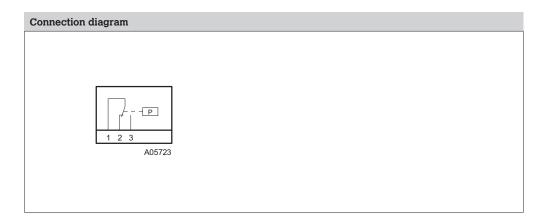
Project planning and installation instructions

In the case of filter monitoring, the connection P1 (+) in the flow direction of the volume flow upstream and the connection P2 (-) downstream of the filter are connected to the air duct. (B05721)

In the case of fan monitoring, the P1 (+) port is connected downstream of the fan and the P2 (-) port upstream of the fan is connected to the air duct. (B05722)







© Sauter-Cumulus GmbH

Hans-Bunte-Str. 15 79108 Freiburg Tel. +49 (0)761 5105-0 Fax +49 (0)761 5105-234 www.sauter-cumulus.de sauter-cumulus@de.sauter-bc.com